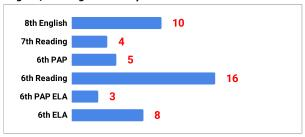
2018-2019 Dashboard 3rd Six Weeks

Success Rate Information for SMS Students Passed all Classes 6th grade 87.5% 7th grade 92.8% Congratulations 8th graders for leading the way! 8th grad 94.1% **Failure Rate Information for SMS** Failed at least 1 class 6th 8th Total 7th 12.5% 2019-2020 7.2% 5.9% 8.5% 2018-2019 12.5% 2.5% 7.0% 7.3% 2017-2018 8.8% 4.0% 5.8% 6.2% 2016-2017 7.9% 5.5% 7.3% 6.9% 2015-2016 10.1% 9.6% 6.2% 8.6% 2014-2015 15.2% 11.5% 6.7% 11.1% 2013-2014 11.3% 10.9% 5.9% 9.4% 2012-2013 11.3% 6.6% 4.2% 7.4% 3.4% 11.2% 2011-2012 10.9% 8.5% Failed at least 2 classes 2019-2020 **1.5%** 0.4% **1.5%** 2.4% 2.0% **2.4%** 3.7% 4.1% 2018-2019 8.3% 2017-2018 4.4% 1.0% 2.5% 2016-2017 4.5% 1.5% 1.2% 2.4% 4.0% 2015-2016 3.9% 4.2% 4.0% 3.7% 3.7% 3.4% 2014-2015 2.8% 2013-2014 4.2% 2.6% 1.7% 2.8% 2012-2013 2.9% 2.0% 2.1% 2.3% 2011-2012 3.3% 1.3% 3.3% 2.6%


Discipline Information for SMS						
Out of School Suspensions	6th	7th	8th	Total		
2019-2020	3		1	4		
2018-2019	2	4	3	9		
2017-2018	2	2	1	5		
2016-2017	4	2	4	10		
2015-2016	4	5	8	17		
2014-2015	2	8	0	10		
2013-2014	9	6	3	18		
2012-2013	11	1	1	13		
2011-2012	2	3	5	10		
In School Suspension						
2019-2020	1		1	2		
2018-2019	3	1		4		
2017-2018				0		
2016-2017			1	1		
2015-2016				0		
2014-2015	2	4	2	8		
2013-2014	3	2	2	7		
2012-2013				0		
2011-2012	1		3	4		
DAEP Placements						
2019-2020				0		
2018-2019				0		
2017-2018				0		
2016-2017	1			1		
2015-2016	-		4	4		
2014-2015	0	0	Ö	O		
2013-2014	1	-	-	1		
2012-2013	1			1		
2011-2012	-			Ō		

ercentage Present	6th	7th	8th	Average
2019-2020	96.4%	96.5%	96.1%	96.3%
2018-2019	96.9%	96.3%	95.7%	96.3%
2017-2018	96.7%	95.8%	96.7%	96.4%
2016-2017	97.3%	97.3%	96.9%	97.2%
2015-2016	97.7%	97.1%	96.9%	97.2%
2014-2015	97.2%	96.8%	96.2%	96.7%
2013-2014	97.7%	97.3%	97.4%	97.5%
2012-2013	95.7%	95.8%	95.3%	95.6%
2011-2012	96.9%	96.8%	96.0%	96.6%

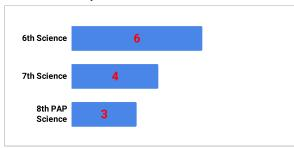
English/Reading Failures by Grade Level



Math Failures by Grade Level



Science Failures by Grade Level



Social Studies Failures by Grade Level



Elective Failures by Grade Level

